Highlight product

IP67 rated USB Type-C

For power only applications

Also featured in this issue

USB

2







FFC



www.gct.co

Over 30 years of innovation in connectivity

GCT is an established manufacturer of world class connector and cable assembly solutions. Companies the world over trust our extensive range of solutions to enable connectivity within their designs. Our drive for product innovation has helped our customers stay at the forefront of their industries.

CCT

You can find out more about each connector by visiting our website at www.gct.co. Here you will have access to a broad range of resources for each product including datasheet, product specifications and 3D models to download.

Contents


3	USB4715 - IP67 Mid-Mount Rated 6-Pin USB Type-C
4	USB4125 - 6-Pin Power only USB Type-C
5	USB4135 - 100% Fully SMT 6-Pin USB Type-C
6	USB4140 - Vertical-Mount 6-Pin USB Type-C
7	USB4515 - Low Profile Mid-Mount 6-Pin USB Type-C
8	6-Pin Power Only USB Type-C Selection guide
9	USB4145 - Vertical-Mount 16-Pin USB Type-C
10	USB4800 - Elevated SMT 16-Pin USB Type-C
11	Mid-Mount Range - 16-Pin Mid-Mount USB Type-C Range
12	16-Pin Power and data USB Type-C Selection guide
13	USB4080 - Value Engineered SMT 24-Pin USB Type-C
14	USB4056 - Value Engineered Hybrid-Mount 24-Pin USB Type-C
15	USB4155 - Edge-Mount 24-Pin USB Type-C
16	USB4525 - Value Engineered Mid-Mount 24-Pin USB Type-C
17	USB4160 - Vertical-Mount 24-Pin USB Type-C
18	24-Pin Power and data plus USB Type-C Selection guide
19	USB3500 - IP67 Mid-Mount Rated Micro USB
20	USB3505 - IP67 Top-Mount Rated Micro USB
21	SIM7155 – Push-Push Micro SIM Socket
22	SIM8066 - Push-Push Super Slim Nano SIM Socket
23	SIM8060 - Hinged Nano SIM Socket
24	SIM Connector Selection guide
25	MEM2080 – Lowest Profile Push-Push MicroSD Socket
26	FFC2B35 - Front-Flip 0.50mm Pitch FFC Connector
27	FFC3A20 - Vertical 1.00mm Pitch FFC Connector
28	FFC Connector Selection guide
29	Additional products from GCT
30	Company locations

IP67 Mid-Mount Rated 6-Pin USB Type-C®

Key features



	Product Specifications								
Interface Current rating		No. of Contacts	Mating Cycles	USB Specification	Profile Above PCB PCB Mount Ty				
IP67 USB Type-C	7 USB Type-C 3 Amps		10,000	Power Only	4.21mm	Mid-Mount			



6-Pin Power Only USB Type-C®

Key features

- Cost-effective 6-pin design
- > 2 shell stake length options (1.00mm & 1.90mm)
- > 2x industry standard at 20,000 mating cycles

GCT's 6-pin USB Type-C format connectors are perfect for charging applications. Like all parts in this extensive series, the USB4125 delivers all the mechanical benefits of USB Type-C but, by removing the unneeded materials and functions, at a fraction of the cost of a fully featured part. Additionally, USB4125 is rated at double the industry standard at 20,000 mating cycles making it the ideal choice for high cycle applications.




4 Through-Hole shell stakes (available in 2 lengths - see below)

_Horizontal mount socket

Product Specifications								
Interface	Current rating	USB Specification	Profile Above PCB	PCB Mount Type				
USB Type-C	3 Amps	6	20,000	Power Only	3.16mm	Top-Mount		

Highlight

→ gct.co/connector/usb4125



100% Fully SMT 6-Pin USB Type-C®

Key features

- > Uniquely fully surface mount
- > Cost-effective 6-Pin design

6 SMT contact pins

> 2x industry standard at 20,000 mating cycles

Another innovative and unique product addition to GCT's power only 6-Pin USB Type-C format connectors. USB4135 is a 100% fully SMT component designed to simplify your manufacturing process. With 4 SMT shell stakes & SMT contacts, tape & reel packaging and a market leading 20,000 mating cycles (2x the industry standard) you can be sure that USB4135 will meet your needs for production usability, long term reliability and price competitiveness.



Fully Surface mount design

Horizontal mount socket

Product Specifications									
Interface	Current rating	No. Of Contacts	Mating Cycles	USB Specification	Profile Above PCB	PCB Mount Type			
USB Type-C	3 Amps	6	20,000	Power Only	3.22mm	Top-Mount			

Applications



Portable audio equipment



Wireless game controller



Wearable devices



→ gct.co/connector/usb4135

Power Banks



Vertical-Mount 6-Pin USB Type-C®

Key features



	Product Specifications									
Interface	Current rating	No. Of Contacts	Mating Cycles	USB Specification	Profile Above PCB	PCB Mount Type				
USB Type-C	3 Amps	6	20,000	Power Only	6.50mm	Vertical-Mount				

Highlight

→ gct.co/connector/usb4140



Low Profile Mid-Mount 6-Pin USB Type-C®


Key features



Product Specifications									
Interface	Current rating	No. Of Contacts	Mating Cycles	USB Specification	Profile Above PCB	PCB Mount Type			
USB Type-C	3 Amps	6	10,000	Power Only	1.56mm	Mid-Mount			

→ gct.co/connector/usb4515

Mid-Mount Line-up



6-Pin USB Type-C® Power Only Series

Our Type-C connectors are the next-generation solution for current and future USB applications. With industry standard design they're small enough for portable devices and small household appliances while also being durable enough for industrial applications. All GCT's Type C products have a reversible interface that can receive a mating half from any direction, making mating simple and reliable.

The GCT 6-Pin range is ideal for applications requiring power only for battery charging. The parts are ideal replacements for more traditional I/O connectors such as DC sockets and micro USB and deliver all the functional benefits of the USB Type-C format.

You can find out more about each connector by visiting our website at www.gct.co. Here you will have access to a broad range of resources for each product including datasheet, product specifications and 3D models to download.

















	USB4125	USB4130	USB4135	USB4140	USB4515	USB4715
USB Version	Power Only					
Gender	Receptacle	Receptacle	Receptacle	Receptacle	Receptacle	Receptacle
Number of contacts	6	6	6	6	6	6
PCB Orientation	Horizontal	Vertical	Horizontal	Vertical	Horizontal	Horizontal
PCB Mount Type	Тор	Тор	Тор	Тор	Mid	Mid
Shell Stake Type	Thru-hole	Thru-hole	SMT	Thru-hole	Thru-hole	Thru-Hole
Profile Height	3.16mm	6.50mm	3.16mm	6.50mm	3.16mm	4.76mm
Body Length	6.80mm	6.50mm	6.90mm	6.50mm	6.80mm	8.20mm
PCB Pin Type	SMT	SMT	SMT	SMT	SMT	SMT
Mid-Mount offset	-	-	-	-	1.60mm	0.55mm
Shell Stake Length 1	1.00mm	1.20mm	-	0.70mm	0.75mm	0.80mm
Shell Stake Length 2	1.90mm	-	-	1.70mm	-	-
Shell Stake Length 3	-	-	-	2.30mm	-	-
Contact Plating	Gold Flash					
Current Rating	ЗА	ЗА	ЗА	ЗА	ЗА	ЗА
Mating Cycles	20000	10000	20000	10000	10000	10000
IP Rating	-	-	-	-	-	IP67

Vertical-Mount 16-Pin USB Type-C®

Key features



Product Specifications									
Interface	Current rating	No. Of Contacts	Mating Cycles	USB Specification	Profile Above PCB	PCB Mount Type			
USB Type-C	5 Amps	16	20,000	2.0	7.46mm	Vertical-Mount			

Highlight

→ gct.co/connector/usb4145



Elevated SMT 16-Pin USB Type-C®


Key features



Product Specifications									
Interface	Current rating	No. Of Contacts	Mating Cycles	USB Specification	Profile Above PCB	PCB Mount Type			
USB Type-C	5 Amps	16	10,000	2.0	3.50mm	Top-Mount			

Highlight -

→ gct.co/connector/usb4800



Mid-Mount Range -

16-Pin Mid-Mount USB Type-C[®] Range

Key features



Product Specifications										
Interface	Current rating	No. Of Contacts	Mating Cycles	USB Specification	Profile Above PCB	PCB Mount Type				
USB Type-C	5 Amps	16	10,000	2.0	See below	Mid-Mount				

Mid-Mount Line-up

- → gct.co/news/mid-mount-range



GCT

11

16-Pin Power and data USB Type-C[®] 2.0 Series

Our Type-C connectors are the next-generation solution for current and future USB applications. With industry standard design they're small enough for portable devices and small household appliances while also being durable enough for industrial applications. All GCT's Type C products have a reversible interface that can receive a mating half from any direction, making mating simple and reliable.

The GCT 16-Pin range is ideal for application requiring USB2.0 specification but desiring the USB Type-C format at a cost-effective price. This series truly makes Type C a real option over other popular USB types such as micro and full size A.

You can find out more about each connector by visiting our website at www.gct.co. Here you will have access to a broad range of resources for each product including datasheet, product specifications and 3D models to download.



GCT	USB4085	USB4105	USB4110	USB4120	USB4145	USB4500	USB4505	USB4510	USB4520	USB4800
USB Version	2.0	2.0	2.0	2.0	2.0	2.0	2.0	2.0	2.0	2.0
Gender	Receptacle									
Number of contacts	16	16	16	16	16	16	16	16	16	16
PCB Orientation	Horizontal	Horizontal	Horizontal	Vertical	Vertical	Horizontal	Horizontal	Horizontal	Horizontal	Horizontal
PCB Mount Type	Тор	Тор	Тор	Тор	Тор	Mid	Mid	Mid	Mid	Тор
Shell Stake Type	Thru-hole	Thru-hole	SMT	Thru-hole						
Profile Height	3.46mm	3.31mm	3.26mm	6.50mm	7.46mm	3.16mm	3.16mm	3.16mm	3.16mm	6.68mm
Body Length	9.17mm	7.53mm	7.35mm	6.50mm	5.90mm	6.50mm	6.50mm	6.50mm	6.50mm	8.00mm
PCB Pin Type	Thru-hole	SMT								
Mid-Mount offset	-	-	-	-	-	0.80mm	1.00mm	1.60mm	2.10mm	-
Shell Stake Length 1	2.10mm	0.60mm	-	0.95mm	0.70mm	0.70mm	0.80mm	0.70mm	0.85mm	1.30mm
Shell Stake Length 2	-	0.95mm	-	-	1.70mm	-	-	-	-	-
Shell Stake Length 3	-	1.20mm	-	_	2.30mm	_	-	-	_	_
Contact Plating	Gold Flash	Gold Flash	Gold Flash	3μ" gold	3µ" gold	3μ" gold				
Current Rating	ЗА	5A								
Mating Cycles	10000	10000	10000	10000	10000	10000	10000	10000	10000	10000

Value Engineered SMT 24-Pin USB Type-C®

Key features




Product Specifications									
Interface	Current rating	No. Of Contacts	Mating Cycles	USB Specification	Profile Above PCB	PCB Mount Type			
USB Type-C	5 Amps	24	10,000	3.2 Gen 2	3.16mm	Top-Mount			

Applications

13

→ gct.co/connector/usb4080



Digital and smart TV



Gaming stations



Virtual reality technology



Action cameras



Value Engineered Hybrid-Mount 24-Pin USB Type-C®

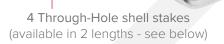
Key features

> 24 Hybrid-Mount PCB contacts

Hybrid contact termination

- > Full 5 Amps and 10Gbit/s data transfer
- > 2 shell stake options (1.15mm & 1.40mm)

USB4056 is part of a series that has been designed for fully automated manufacturing. As a result, GCT can deliver lowcost USB3.2 Gen 2 specified USB Type-C products without compromising on quality. USB4056 is a 24-Pin horizontal connector with hybrid contact termination. 2 PCB locating posts ensure perfect positioning while 4 Through-Hole shell stakes ensure exceptional PCB retention.



Horizontal mount socket

	Product Specifications											
Interface	nterface Current rating No. Of C		Mating Cycles	USB Specification	Profile Above PCB	PCB Mount Type						
USB Type-C	USB Type-C 5 Amps		10,000	3.2 Gen 2	3.31mm	Top-Mount						

Highlight

→ gct.co/connector/usb4056

Stainless steel shell



Edge-Mount 24-Pin USB Type-C®


Key features



			eaact opeemeant				
Interface Current rating		No. Of Contacts	Mating Cycles	USB Specification	Profile Above PCB	PCB Mount Type	
USB Type-C 5 Amps		24	10,000	3.2 Gen 2	2.90mm	Edge-Mount	

Highlight ·

→ gct.co/connector/usb4155



Value Engineered Mid-Mount 24-Pin USB Type-C®

Key features



2.36mm	profile
above	PCB

	Product Specifications											
Interface	e Current rating No. Of Con		Mating Cycles	USB Specification	Profile Above PCB	PCB Mount Type						
USB Type-C	5 Amps	24	10,000	3.2 Gen 2	2.36mm	Mid-Mount						

Applications




Digital and smart TV



Gaming stations



Virtual reality technology



→ gct.co/connector/usb4525

Consumer electronics



Vertical-Mount 24-Pin USB Type-C®

Key features



Product Specifications										
Interface	Interface Current rating		No. Of Contacts Mating Cycles		Profile Above PCB	PCB Mount Type				
USB Type-C	5 Amps	24	20,000	3.2 Gen 2	7.46mm	Vertical-Mount				

Highlight

→ gct.co/connector/usb4160



GCT

17

24-Pin Power and data + USB Type-C[®] 3.2 Gen 2 Series

Our Type-C connectors are the next-generation solution for current and future USB applications. With industry standard design they're small enough for portable devices and small household appliances while also being durable enough for industrial applications. All GCT's Type C products have a reversible interface that can receive a mating half from any direction, making mating simple and reliable.

The 24-Pin variants support a number of protocols, and it can be used to connect to HDMI, VGA, DisplayPort, and other types of connections from a single USB Type-C port with the use of adapters. Selected GCT products have a single piece drawn shell which reduces unwanted EMI leakage.

You can find out more about each connector by visiting our website at www.gct.co. Here you will have access to a broad range of resources for each product including datasheet, product specifications and 3D models to download.







41.4

...........

400



GCT	USB4050	USB4055	USB4056	USB4060	USB4065	USB4070	USB4080	USB4115	USB4151	USB4155	USB4160	USB4525
USB Version	3.2 GEN 2	3.2GEN 2	3.2 GEN 2									
Gender	Receptacle	Plug	Plug	Receptacle	Receptacle							
Number of contacts	24	24	24	24	24	24	24	24	24	24	24	24
PCB Orientation	Horizontal	Horizontal	Horizontal	Horizontal	Horizontal	Vertical	Horizontal	Vertical	Vertical	Horizontal	Vertical	Horizontal
PCB Mount Type	Mid	Тор	Тор	Mid	Тор	Тор	Тор	Тор	Тор	Edge	Тор	Mid
Shell Stake Type	Thru-hole											
Profile Height	3.42mm	3.46mm	3.31mm	3.42mm	3.46mm	10.50mm	3.16mm	9.25mm	11.10mm	2.90mm	7.46mm	3.16mm
Body Length	10.0mm	10.0mm	9.87mm	8.65mm	8.65mm	10.50mm	7.90mm	9.25mm	11.10mm	15.50mm	5.90mm	7.90mm
PCB Pin Type	Hybrid	Hybrid	Hybrid	Hybrid	Hybrid	SMT						
Mid-Mount offset	1.37mm	-	-	1.37mm	-	-	-	-	-	-	-	0.80mm
Shell Stake Length 1	0.60mm	1.20mm	1.15mm	0.60mm	1.20mm	1.30mm	0.50mm	1.15mm	1.25mm	0.90mm	0.70mm	0.80mm
Shell Stake Length 2	-	-	1.40mm	-	-	-	-	-	-	-	1.70mm	
Shell Stake Length 3	-	-	-	-	-	-	-	-	-	-	2.30mm	
Contact Plating	30µ" gold	30µ" gold	3μ" gold	30µ" gold	3μ" gold	30µ" gold	3μ" gold	3µ" gold	Gold Flash	3μ" gold	3μ" gold	3μ" gold
Current Rating	5A											
Mating Cycles	10000	10000	10000	10000	10000	10000	10000	10000	10000	10000	10000	10000

IP67 Mid-Mount Rated Micro USB

Key features

- > 100% tested for compliance to IP67 rating
- > Low profile at less than 1.5mm

Metal Injection Molded shell

> Metal Injection Molded single-piece shell

Unlike other IP-rated micro-USB products, GCT's USB3500 is manufactured using a Metal Injection Molding (MIM) process to produce a single-piece stainless steel shell. This advanced technology removes the need for folded seams which are a common ingress failure point. For absolute peace of mind, all USB35xx series parts are 100% vacuum tested to ensure IP67 rating. USB3500 is a Mid-Mount connector with a profile of less than 1.50mm above the PCB surface.



Silicone gasket to seal against panel (USBTJ-02)

Micro-B interface with 5 contacts

Horizontal Mid-Mount socket

		Pr	oduct Specificatio	ons			
Interface Current rating No. of Contacts		Mating Cycles	USB Specification	Profile Above PCB	PCB Mount Type		
IP67 USB Micro-B	1.8 Amps	5	10,000	2.0	1.43mm	Mid-Mount	

Applications



Outdoor Security cameras



Portable audio



Wearables



→ gct.co/connector/usb3500

4 Through-Hole shell stakes

Health & Beauty products



IP67 Top-Mount Rated Micro USB

Key features

- > 100% tested for compliance to IP67 rating
- > 4 Through-Hole shell stakes
- > Metal Injection Molded single-piece shell

4 Through-Hole

Unlike other IP-rated micro-USB products, GCT's USB3505 is manufactured using a Metal Injection Molding (MIM) process to produce a single-piece stainless steel shell. This advanced technology removes the need for folded seams which are a common ingress failure point. For absolute peace of mind, all USB35xx series parts are 100% vacuum tested to ensure IP67 rating. USB3505 is a Top-Mount connector.



		Pr	oduct Specificatio	ons			
Interface Current rating No. of Cor		No. of Contacts	of Contacts Mating Cycles USB Specification			PCB Mount Type]
USB Micro-B	1.8 Amps	5	10,000	2.0	2.95mm	Top-Mount	

Applications



Outdoor Security cameras



Portable audio



Wearables






Health & Beauty products



Push-Push Micro SIM Socket

Key features

- > Bifurcated/split spring contacts
- > SUS304 stainless steel shell
- > Compact footprint for space-restricted designs



SIM7155 is a 3rd generation or 3FF (Form Factor) Push-Push connector for Micro SIM cards. With a compact design of <260mm² and a profile of only 1.43mm the SIM7155 is perfect for applications with space restrictions. Additional features include bifurcated spring contacts for resilience against vibration, a normally open card detect switch, polarised card insertion protection and an SUS304 stainless steel shell for maximum durability.



sprung contacts

	Product Specifications										
SIM Card Type	SIM Card Type Card Insertion		Operating Temp	Card Detection	Real Estate	Profile					
Micro SIM	Push-Push	3,000	-40°C to +85°C	Yes	258.95mm ²	1.43mm					

Highlight

→ gct.co/connector/sim7155



Push-Push Super Slim Nano SIM Socket

Key features


- > Profile of only 1.44mm
- > Card detection switch
- > <190mm² footprint

SUS304 stainless steel



Push-Push card eject mechanism

SIM8066 is a 4th generation or 4FF (Form Factor) Push-Push connector for Nano SIM cards. With a compact design of <190mm² and a profile of only 1.44mm the SIM8066 is perfect for applications with space restrictions. Additional features include a normally closed card detect switch, polarised card insertion protection, an SUS304 stainless steel shell for maximum durability and 2 location pegs to aid placement.



22


	Product Specifications										
SIM Card Type	M Card Type Card Insertion Mating Cycles		Operating Temp	Card Detection	Real Estate	Profile					
Nano SIM	Push-Push	5,000	-40°C to +85°C	Yes	189.81mm ²	1.44mm					

Applications

→ gct.co/connector/sim8066



Logistics tracking



Mobile applications



Smart metering



Satellite navigation



Hinged Nano SIM Socket

Key features

Cost effective



	Product Specifications										
SIM Card Type Card Insertion		Mating Cycles	Operating Temp	Card Detection	Real Estate	Profile					
Nano SIM	Hinged	5,000	-20°C to +85°C	Yes	157.92mm ²	1.43mm					

Applications


- → gct.co/connector/sim8060

SIM8060 is a 4th generation or 4FF (Form Factor) Hinged connector for Nano SIM cards. With locking cover, the SIM8060

offers a secure and stable connection whilst maximising the



Logistics tracking



Mobile applications



Smart water meter



Satellite navigation



23

SIM Connector Selection Guide

With a comprehensive range of SIM connectors for every application, GCT has the right connector for your designs.

It can be somewhat overwhelming to identify and link SIM connectors with market industries, especially with many options to choose from. All major SIM sizes are represented with a variety of card insertion mechanisms, in addition to great features, including card detection, low profiles and shock/vibration resistance, so what do you choose?

GCT's product selector guide allows you to reference specifications and features across the SIM connector range with ease. Combined with a list of market industries identified where customers have successfully integrated GCT SIM connectors into their designs, the SIM selector guide aims to simplify your selection.




	they !!	and I			and	1. C			1911 · · · ·			
GCT	SIM8051	SIM8055	SIM8060	SIM8066	SIM7050	SIM7155	SIM7200	SIM2070	SIM4065	SIM5051	SIM5055	SIM6050
SIM Card Size	Nano/4ff	Nano/4ff	Nano/4ff	Nano/4ff	Micro/3ff	Micro/3ff	Micro/3ff	Mini/2ff	Mini/2ff	Mini/2ff	Mini/2ff	Mini/2ff
Card Insertion Type	Push-Pull	Push-Pull	Hinged	Push-Push	Push-Pull	Push-Push	Hinged	Push-Pull	Push-Push	Hinged	Hinged	Push-Pull
Profile	1.35mm	1.35mm	1.43mm	1.44mm	2.45mm	1.43mm	1.75mm	3.44mm	1.60mm	1.85mm	2.50mm	3.00mm
Card Detection Switch	No	Yes/Open	Yes/Open	Yes/Closed	No	Yes/Closed	No	Yes/Open	Yes/Closed	No	Yes/Open	No
With Locating Peg	Yes	Yes	No	Yes	No	No	No	No	No	No	No	No
Dual SIM	No	No	No	Yes								
Number of Contacts	6	6	6	6	6-8	6	6	6	8	6	6	2x8
Durability	1500 Cycles	5000 Cycles	5000 Cycles	5000 Cycles	5000 Cycles	3000 Cycles	5000 Cycles	5000 Cycles	5000 Cycles	5000 Cycles	5000 Cycles	5000 Cycles
Reel Quantity	1500	1500	1500	1500	900	1500	1300	700	1000	700	900	700

Lowest Profile Push-Push MicroSD Socket

Key features

- Super low profile at 1.28mm
- Real estate of less than 184mm²
- Push-Push ejector mechanism

MEM2080 is the slimmest MicroSD memory card connector on the market, making it ideal for applications where space is at a premium. Additional features include a card detection switch in a normally open configuration, an operating temperature range of -25°C and +85°C and testing to 5,000 mating cycles.



Product Specifications									
Low Profile	Card Insertion	Mating Cycles	Operating Temp	Real Estate	PCB Mount Type	Shell & Latch			
1.28mm	Push-Push	5,000	-25°C to +85°C	183.23mm ²	Top-Mount	Stainless steel			

Applications

→ gct.co/connector/mem2080



Logistics tracking



Digital Cameras



Aerial Drones



Security Camera




Front-Flip 0.50mm Pitch FFC Connector

Key features

- > Cost-saving solution
- > 0.5mm pitch with bottom side contacts
- Horizontal SMT product with Gold or Tin-plated terminals

GCT's fully automated manufacturing capability allows our ZIF FFC connector range to be ultra-competitively priced without compromising on quality. The 0.50mm pitch, Horizontal-Mount FFC2B35 series is no exception. These 2.0mm profile front-flip actuator parts have a bottom contact position and are available in gold or tin plating. The fully SMT series includes pin counts 4 through 60. GCT also manufactures Flat Flex Cable to perfectly match our connector products.



Product Specifications									
Pitch	Actuator Type No. Of Contacts		Profile	Profile Contact Plating		PCB Mount Type			
0.50mm	Front-Flip Lock	4 - 60	2.00mm	Gold(std) or Tin	Bottom contact	Horizontal			

Applications



Scanners



Robotics



Gaming stations





Virtual reality technology




Vertical 1.00mm Pitch FFC Connector

Key features

- Cost-effective solution
- Gold or Tin plating
- Vertical mount variant to complement existing horizontal options

GCT's fully automated manufacturing capability allows our ZIF FFC connector range to be ultra-competitively priced without compromising on quality. The 1.00mm pitch, vertical mount FFC3A20 series is no exception. These 5.50mm profile ZIF sockets are available in both gold and tin plating with a pin count from 4 through 30. GCT also manufactures Flat Flex Cable to perfectly match our connector products.



Product Specifications									
Pitch	Actuator Type No. Of Contact		Profile	Contact Plating	PCB Mount Type				
1.00mm	Slide Lock	4 - 30	5.50mm	Gold(std) or Tin	Vertical				

Applications

→ gct.co/connector/ffc3a20



Intercom systems



Aerial drone controller



Robotics



Action cameras



FFC Connector Selection Guide

GCT offer a range of Flat Flexible Cable (FFC) and Flat Printed Circuit (FPC) connectors in 0.3, 0.5 & 1.0mm pitches, horizontal and vertical orientation and numerous locking styles. All are Zero Insertion Force (ZIF) designs. Connectors accept FFC which GCT can also supply in 0.5 and 1.0mm pitches.

A wide range of special cable options are available, such as shielded, stripped ends for PCB soldering, high temperature and folding / bending.



	Second Second			Ŵ					August	- Ar	Consecution		
GCT	FFC1B06	FFC2A32	FFC2A33	FFC2B16	FFC2B21	FFC2B27	FFC2B28	FFC2B29	FFC2B35	FFC2C05	FFC3A20	FFC3B07	FFC3B11
Pitch	0.3mm	0.5mm	0.5mm	0.5mm	0.5mm	0.5mm	0.50mm	0.5mm	0.5mm	0.5mm	1.0mm	1.0mm	1.0mm
PCB Mount Type	Horizontal -SMT	Vertical -SMT	Vertical -SMT	Horizontal -SMT	Horizontal -SMT	Horizontal -SMT	Horizontal -SMT	Horizontal -SMT	Horizontal -SMT	Horizontal -SMT	Vertical -SMT	Horizontal -SMT	Horizontal -SMT
Actuator Type	Front Flip Lock	Slide Locking	Slide Locking	Slide Locking	Slide Locking	Back Flip Lock	Back Flip Lock	Back Flip Lock	Front Flip Lock	Back Flip Lock	Slide Locking	Slide Locking	Slide Locking
Cable Entry Type	Side Entry	Top Entry	Top Entry	Side Entry	Side Entry	Side Entry	Side Entry	Side Entry	Side Entry	Side Entry	Top Entry	Side Entry	Side Entry
Cable Contact Type	Bottom Contact	Х	Х	Top Contact	Bottom Contact	Dual Contact	Dual Contact	Dual Contact	Bottom Contact	Dual Contact	Х	Bottom Contact	Top Contact
Profile	1.00mm	4.25mm	4.50mm	2.00mm	2.00mm	2.00mm	1.00mm	2.60mm	2.00mm	2.24mm	5.50mm	2.50mm	2.50mm
Plating Std	Gold Flash	TIN	TIN	TIN	TIN	Gold Flash	Gold Flash	Gold Flash	TIN	Gold Flash	Gold Flash	TIN	TIN
Plating Optional	TIN	Gold Flash	Gold Flash	Gold Flash	Gold Flash	N/A	N/A	N/A	Gold Flash	N/A	TIN	Gold Flash	Gold Flash
No. Of Contacts	13-51	4-60	4-60	4-40	4-40	4-40	4-40	4-60	4-60	4-68	4-30	4-40	4-40
Current Rating	0.2A	0.5A	0.2A	0.4A	0.4A	0.4A	0.4A	0.4A	0.5A ^(40 Contacts) 0.4A ^(60 Contacts)	0.4A	1.0A	0.4A	0.4A




Flat Flex Cables

Custom connectors



Board to Board



DC Power jacks



GCT also offer a broad selection of products to support your design needs. These products include Board to Board, Flat Flex Cables, DC power jacks, modular jacks, and overmolded cable assemblies. In addition, our in-house engineering team have the knowledge and expertise to offer custom connectors to perfectly fit your applications. Find more at www.gct.co





Modular jacks

Overmolded cable assemblies

Globally Connected

London, UK (HQ)

sales@gct-europe.com +44 (0)1707 321122

Atlanta, GA, USA

sales@gct-americas.com +1 678 524 5817 Berlin, Germany

sales@gct-europe.com +49 162 301 4214

Hong Kong, HK

sales@gct-apac.com +852 2578 9030 _____

+1 978 208 1618

Boston, MA, USA

sales@gct-americas.com

Singapore, SG

GCT

sales@gct-apac.com +65 8332 2263

San Jose, CA, USA

sales@gct-americas.com +1 650 448 9660

New Delhi, India

sales@gct-apac.com +91 987 300 8975

better connected

Information correct at time of publication.

Specifications are subject to change without prior notice.

Global Connector Technology Limited, Welwyn Garden City, Hertfordshire, AL7 1BJ, United Kingdom, Company number 06983302 www.gct.co

